# 4" ProTools D Downlight

## Round Flush Diffuser

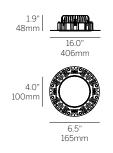
# whitegoods



Recessed Plaster Trim

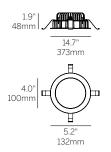


Recessed Bezel Trim



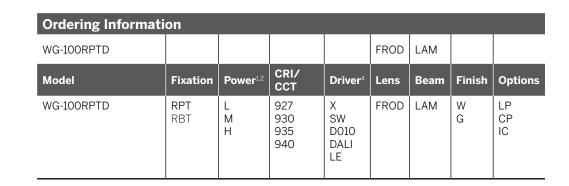
Cut Out: Ø 4.75" (120mm)

## Recessed Plaster Trim (RPT)



Cut Out: Ø 4.75" (120mm)

Recessed Bezel Trim (RBT)



#### Luminaire

- 4" round aperture downlight for wide distribution ambient lighting.
- High angle distribution for good vertical illumination.
- High transmission, evenly illuminated Flush Satin Opal Lens.
- Luminaire and driver installed and maintained from below the ceiling.
- Minimum of 5.5" (127mm) ceiling void is required to install the fixture from below the ceiling (integral driver).
- Modular interchangeability throughout the entire ProTools range of products.

#### Fixation

- RPT = Recessed Plaster Trim
- RBT = Recessed Bezel Trim

#### Power<sup>1,2</sup>

- L = Low Power, 5.5W @ 350mA
- M = Mid Power, 8W @ 500mA
- H = High Power, 11.4W @ 700mA

#### CRI/CCT3

90+ CRI (Low/Medium/High Power)

- 927 = 2700K, (759/1074/1488 lm)
- $\blacksquare$  930 = 3000K, (771/1092/1512 lm)
- 935 = 3500K, (795/1128/1566 lm)
- 940 = 4000K, (834/1188/1638 lm)

#### Driver<sup>4</sup>

- X = Driver ordered separately
- SW = Switched/NON DIM
- D010 = 0-10/1-10V DIM
- DALI = DALI DIM
- LE = Leading-Edge DIM

#### Lens

■ FROD = Flush Round Satin Opal Lens

#### Beam

■ LAM = Lambertian

#### **Finish**

- W = White
- G = Gray

### **Options**

ProTools downlights require no additional options kits for remodel & new construction

- LP = Landing Pan
- CP = Chicago Plenum Housing
- IC = IC/NC Housing

<sup>&</sup>lt;sup>1</sup> Other lumen packages available, consult factory.

<sup>&</sup>lt;sup>2</sup> See LED data sheet for delivered lumens.

<sup>&</sup>lt;sup>3</sup> Wattage shown does not include power supplies/drivers. System wattage adds 10-20%.

<sup>&</sup>lt;sup>4</sup> See power supply page for details.